

# TOUGH SHELL+ BULKHEAD EMERGENCY 3HR 350MM DIA IP66 2400LM 24W 4000K IK10 120 BEAM NON-DIMM WHITE 100LM/W INTEGRAL

ILBHA038



The Integral LED 24W low-energy Tough-Shell+ IP66 Bulkhead has a back-lit LED design that provides a 120 degree beam angle and an even light distribution, available in a black and white finish. This model has an integrated emergency function which switches automatically between power failure and power restoration lasting for 3 hours in emergency mode at 3W max. This luminaire is suitable for outdoor and indoor installation. Engineered from a super-tough IK10 rated polycarbonate body, it is ideal for external walls in homes, industrial estates and car parks. Indoor uses include walls and ceilings in hallways, stairways and even bathrooms (Zone 1, 2 and 3). This bulkhead delivers 2400 lumens (220 lumens in emergency mode) and 4000K white colour temperature. Long life expectancy of 35,000 hours based on normal usage. Each unit is supplied with an easy-to-follow installation guide.

#### **Details**

Quick Order Code: 169865

Barcode: 5055788229643
Category: Luminaires
Range Name: Tough-Shell

**Product Type:**Bulkheads-Ceiling-Wall Lights

Product Body Finish: Matt white

Market Segment: Indoor and Outdoor Commercial, Industrial, Residential

**Features:** Emergency Function

Warranty (Years): 3
CE RoHS: Yes

#### **Physical Data**

Product Depth (mm): 103
Product Weight (g): 1490

**Optic:** Polycarbonate diffuser

Material: Polycarbonate

Overall diameter (mm): 350

**Construction:** Polycarbonate casing and diffuser

Bulb or Luminaire Shape: Round
Luminaire Fixing: Ceiling, Wall

Placement / Application: Indoor, Outdoor, General Lighting
Wiring / Mounting Options: Side and rear cable entries

#### **Electrical Data**

Power (W): 24
Power Consumption (w): 24
Power Factor: 0.7
Amperage (mA): 350

**Battery Configuration:** Ni-Cd 1500mAh **Dimming:** Non-Dimmable

Driver Included:

Electric Current:

AC

Emergency Battery Life (years):

Emergency Lumens (Im):

220

EN:

EN-60598

LVD Certified: Yes

#### **Light Data**

Luminous Flux in Lumens (Im):2400Luminous efficacy (Im/W):100Correlated Colour Temperature (CCT) (K):4000Colour Temperature Name:Cool White

Beam Angle: 120
Colour Rendering Index (CRI): 80
Instant on (Less than 1 second): Yes
LED Size (mm): 2835

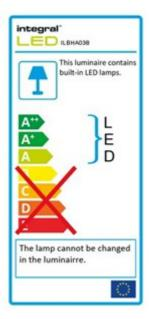
**LED Type:** Surface mounted device (SMD)

Lifetime (hours): 35000
Lumens in Emergency mode (Im): 220
Sensor / Overide: No
Switching Cycles: 17500

#### **Environment**

**EN:** EN-60598

LVD Certified: Yes **CE RoHS:** Yes **EU Luminaire:** L Hg 0% (Mercury Free): Yes **IK Rating (Impact Protection): IK10 IP66 IP Rating (Ingress Protection): Lowest Operating Temperature (°C):** -20 **Maximum Operating Temperature (°C):** 45



## **Packaging**

Package Weight (g):	1750
Package Length (mm):	355
Package Width (mm):	108
Package Depth (mm):	355
Qty per euro pallet:	80



# TOUGH SHELL+ BULKHEAD EMERGENCY 3HR AND MICROWAVE SENSOR 350MM DIA IP66 2400LM 24W 4000K IK10 120 BEAM NON-DIMM WHITE 100LM/W INTEGRAL

ILBHA040



The Integral LED 24W low-energy Tough-Shell+ IP66 Bulkhead has a back-lit LED design that provides a 120 degree beam angle and an even light distribution, available in a black and white finish. This model has an integrated emergency and microwave sensor function with an adjustable detection area up to 6M, delay time and daylight sensor options. The emergency function switches automatically between power failure and power restoration lasting for 3 hours in emergency mode at 3W max. This luminaire is suitable for outdoor and indoor installation. Engineered from a super-tough IK10 rated polycarbonate body, it is ideal for external walls in homes, industrial estates and car parks. Indoor uses include walls and ceilings in hallways, stairways and even bathrooms (Zone 1, 2 and 3). This bulkhead delivers 2400 lumens (220 lumens in emergency mode) and 4000K white colour temperature. Long life expectancy of 35,000 hours based on normal usage. Each unit is supplied with an easy-to-follow installation guide.

#### **Details**

Quick Order Code: 190529

Barcode: 5055788229681
Category: Luminaires
Range Name: Tough-Shell

Product Type: Bulkheads-Ceiling-Wall Lights

Product Body Finish: Matt white

Market Segment: Indoor and Outdoor Commercial, Industrial, Residential Features: Adjustable Microwave Sensor, Emergency Function

Warranty (Years): 3
CE RoHS: Yes

#### **Physical Data**

Product Depth (mm): 103
Product Weight (g): 1540

Optic: Polycarbonate diffuser

Material: Polycarbonate

Overall diameter (mm): 350

**Construction:** Polycarbonate casing and diffuser

Bulb or Luminaire Shape:RoundLuminaire Fixing:Ceiling, Wall

Placement / Application: Indoor, Outdoor, General Lighting

#### Wiring / Mounting Options: Side and rear cable entries

#### **Electrical Data**

Power (W): 24
Power Consumption (w): 24
Power Factor: 0.7
Amperage (mA): 350

**Battery Configuration:** Ni-Cd 1500mAh **Dimming:** Non-Dimmable

Driver Included:

Electric Current:

AC

Emergency Battery Life (years):

Emergency Lumens (Im):

220

EN:

EN-60598

LVD Certified: Yes

#### **Light Data**

Luminous Flux in Lumens (Im):2400Luminous efficacy (Im/W):100Correlated Colour Temperature (CCT) (K):4000Colour Temperature Name:Cool White

Beam Angle: 120
Colour Rendering Index (CRI): 80
Instant on (Less than 1 second): Yes
LED Size (mm): 2835

**LED Type:** Surface mounted device (SMD)

Lifetime (hours): 35000 Lumens in Emergency mode (lm): 220

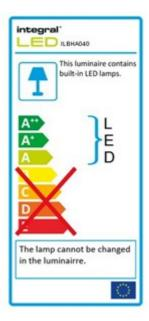
Sensor / Overide: Yes with sensor

Switching Cycles: 17500

#### **Environment**

**EN:** EN-60598

LVD Certified: Yes
CE RoHS: Yes
EU Luminaire: L
Hg 0% (Mercury Free): Yes
IK Rating (Impact Protection): IK10
IP Rating (Ingress Protection): IP66
Lowest Operating Temperature (°C): -20
Maximum Operating Temperature (°C): 45



## **Packaging**

Package Weight (g):	1800
Package Length (mm):	355
Package Width (mm):	108
Package Depth (mm):	355
Qty per euro pallet:	80



# TOUGH SHELL+ BULKHEAD MICROWAVE SENSOR 350MM DIA IP66 2500LM 24W 4000K IK10 120 BEAM NON-DIMM WHITE 104LM/W INTEGRAL

ILBHA039



The Integral LED 24W low-energy Tough-Shell+ IP66 Bulkhead has a back-lit LED design that provides a 120 degree beam angle and an even light distribution, available in a black and white finish. This model has an integrated microwave sensor with an adjustable detection area up to 6M, delay time and daylight sensor options. This luminaire is suitable for outdoor and indoor installation. Engineered from a super-tough IK10 rated polycarbonate body, it is ideal for external walls in homes, industrial estates and car parks. Indoor uses include walls and ceilings in hallways, stairways and even bathrooms (Zone 1, 2 and 3). This bulkhead delivers 2500 lumens and 4000K white colour temperature. Long life expectancy of 35,000 hours based on normal usage. Each unit is supplied with an easy-to-follow installation guide.

#### **Details**

Quick Order Code: 179945

Barcode: 5055788229667
Category: Luminaires
Range Name: Tough-Shell

**Product Type:**Bulkheads-Ceiling-Wall Lights

Product Body Finish: Matt white

Market Segment: Indoor and Outdoor Commercial, Industrial, Residential

Features: Adjustable Microwave Sensor

Warranty (Years): 3
CE RoHS: Yes

#### **Physical Data**

Product Depth (mm): 103
Product Weight (g): 1240

Optic: Polycarbonate diffuser

Material: Polycarbonate

Overall diameter (mm): 350

**Construction:** Polycarbonate casing and diffuser

Bulb or Luminaire Shape:RoundLuminaire Fixing:Ceiling, Wall

Placement / Application: Indoor, Outdoor, General Lighting
Wiring / Mounting Options: Side and rear cable entries

Power (W): 24
Power Consumption (w): 24
Power Factor: 0.7
Amperage (mA): 350

**Dimming:** Non-Dimmable

Driver Included: Yes
Electric Current: AC
Emergency Lumens (Im): No

**EN:** EN-60598

LVD Certified: Yes

#### **Light Data**

Luminous Flux in Lumens (Im): 2500 Luminous efficacy (Im/W): 104 Correlated Colour Temperature (CCT) (K): 4000

Colour Temperature Name: Cool White

Beam Angle: 120
Colour Rendering Index (CRI): 80
Instant on (Less than 1 second): Yes

**LED Type:** Surface mounted device (SMD)

Lifetime (hours): 35000

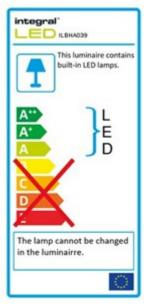
Sensor / Overide: Yes with sensor

Switching Cycles: 17500

#### **Environment**

**EN:** EN-60598

LVD Certified: Yes **CE RoHS:** Yes **EU Luminaire:** L Hg 0% (Mercury Free): Yes **IK Rating (Impact Protection):** IK10 **IP Rating (Ingress Protection): IP66 Lowest Operating Temperature (°C):** -20 Maximum Operating Temperature (°C): 45



Portal.integral-led.com

### **Packaging**

Package Weight (g):	1500
Package Length (mm):	355
Package Width (mm):	108
Package Depth (mm):	355
Qty per euro pallet:	80